
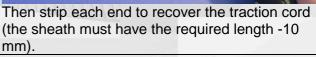


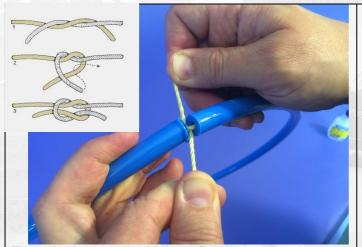
## **Assembly round and V-belt** ERO Joint® SK (Self Knot) (patent pending)






(around 120 mm).







Take the both ends. Make a first knot.



Eventually add a point of speed glue to seal it. Then make a second knot in the opposite direction of the previous knot (see sketch).



Cut the dangle strands (in case the welding of the belt is necessary, continue reading).



Push the knot in a hollow of the belt.



Use the Multi TC and the **U** spare paddle to weld the belt.



Deburr using cutting pliers.

Discover all ERO Joint® solutions: www.ero-joint.com